

For the sake of better performance, we've dispensed with a lot:

Introducing a new play tile from your trusted ISO 9001:2008 certified manufacturer and supplier: Rephouse.


The CBI Play Tile has been computer generated and engineered and methodically evaluated and tested, to offer high level fall cushioning for any play environment whether outdoors or indoors.

The complex underbody has been distinctly engineered, providing superior fall protection as well as excellent water drainage.

Due to its high compression design, the CBI play tile is stronger with a longer life span. The tile is lighter as well, saving on freight and making installation easier.

Installation is quick using Rephouse's unique ADU-5 automated adhesive dispensing unit whilst also saving substantially on adhesive consumption.


a lot of weight.




Underside CBI Play Tile

CBI Play Tile	Critical Fall Height EN 1177:2008	Critical Fall Height ASTM F1292:2008
45 mm (1 _{3/4} ")	1.3 m	3'
50 mm (2")	1.7 m	5'
65 mm (2 _{1/2} ")	2.1 m	7'
85 mm (3 _{1/3} ")	2.7 m	8'
105 mm (4 _{1/8} ")	3.3 m	11'

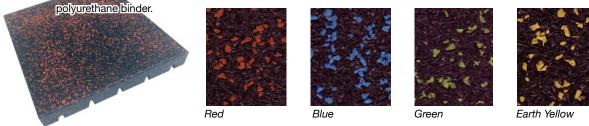
Basic - made of black recycled rubber, colored with a pigmented MDI polyurethane binder.




Basic+ - made of black recycled rubber, colored with a liquid rubber coating.




Galaxy - made of black recycled rubber, colored with sprinkled EPDM rubber granules, all bound by a clear MDI




Royal - made of a black recycled rubber base, covered with a colored EPDM rubber top layer, all bound by a clear



Jazz - made of a blend of colored synthetic EPDM and black rubber sheet top and recycled rubber base.



Designer 600 - made of a 100% colored synthetic EPDM sheet rubber top and recycled rubber base.



Designer 800 - made of a 100% colored synthetic EPDM sheet rubber top and recycled rubber base.

